

January 29, 2024

To,

Listing Compliance Department, National Stock Exchange of India Limited

Exchange Plaza, Plot no. C/1, G Block, Bandra Kurla Complex [BKC], Bandra (E), Mumbai – 400 051, Maharashtra, IN

Symbol: MACPOWER Series: EQ ISIN: INE155Z01011

Sub: Investor Presentation

Respected sir/ Madam,

With reference to the captioned subject we, Macpower CNC Machines Limited [the "company"] are submitting herewith updated Investor Presentation for all the stakeholders of the company.

Kindly take the same in your record.

Thanking you.

Yours faithfully For MACPOWER CNC MACHINES LIMITED

RUPESH MEHTA MANAGING DIRECTOR DIN: 01474523

Encl: a/a





sales@macpowercnc.com



REGD. OFFICE : PLOT NO. 2234, NEAR KRANTI GATE, GIDC, METODA - 360021. RAJKOT, GUJARAT. (INDIA) Macpower CNC Machines Limited

Investor Presentation January 2024



Refer to disclaimer

Disclaimer



This document has been prepared for information purposes only and is not an offer or invitation or recommendation to buy or sell any securities of Macpower CNC Machines Ltd ("Macpower", "Company"), nor shall part, or all, of this document form the basis of, or be relied on in connection with, any contract or investment decision in relation to any securities of the Company.

This document is strictly confidential and may not be copied, published, distributed or transmitted to any person, in whole or in part, by any medium or in any form for any purpose. The information in this document is being provided by the Company and is subject to change without notice. The Company relies on information obtained from sources believed to be reliable but does not guarantee its accuracy or completeness.

This document contains statements about future events and expectations that are forward-looking statements. These statements typically contain words such as "expects" and "anticipates" and words of similar import. Any statement in this document that is not a statement of historical fact is a forward looking statement that involves known and unknown risks, uncertainties and other factors which may cause our actual results, performance or achievements to be materially different from any future results, performance or achievements expressed or implied by such forward-looking statements. None of the future projections, expectations, estimates or prospects in this document should be taken as forecasts or promises nor should they be taken as implying any indication, assurance or guarantee that the assumptions on which such future projections, expectations, fully stated in the document. The Company assumes no obligations to update the forward-looking statements contained herein to reflect actual results, changes in assumptions or changes in factors affecting these statements.

You acknowledge that you will be solely responsible for your own assessment of the market and the market position of the Company and that you will conduct your own analysis and be solely responsible for forming your own view of the potential future performance of the business of the Company.



(0)51

Performance highlights

Business highlights | Performance highlights | Increasing focus on Defence | Management Commentary | Financial overview | Order book



Way Forward

Future growth strategy & drivers | Competitive Advantage | Our ESG Efforts



Contents

About Us

Profile | Our Journey | Key Management | Our Network | Infrastructure



Business Overview

Competitive strengths | Key sectors, clientele & range of products



Industry Overview

What are CNC Machines | Market size & opportunity | Competitive advantage

Business Highlights Q3FY2024





High Value Machines sales and order inflows continue to grow

The company has manufactured and sold **78 high value machines** during the quarter. Against this the company has received orders for **120 high value machines** during the quarter



Highest ever Machines sold during the quarter

The company has manufactured and sold **344** machines during the quarter, which is the highest ever for the company in any quarter. Against this the company has received orders for **596** machines during the quarter.



Highest ever Unexecuted order book

Highest ever unexecuted order book as of December 31, 2023 stood at Rs 2,364.40 Mn



Machine orders under "NEXA" Vertical for premium products see strong traction

As of 31st Dec'23 company has **336** machine order (combined for VMC, HMC, DCM and VTL) as a part of the NEXA vertical for premium products. This constitutes **26%** of order book from premium products in unexecuted order book

Key Performance Highlights for Q3FY24

Revenue Rs 661.4 mn

+24.8% YoY

Higest ever revenue for Q3 and for any quarter

EBITDA Rs 100.9 mn

+80.8% YoY

Highest ever EBITDA for Q3 and for any quarter

Net Profit Rs 70.3 mn

+101.4% YoY

Highest ever net profit for Q3 and for any quarter

macpower

Order book Rs 2364.4 mn

Rs 1106.9 mn in Q3

596 machine orders received in Q3. Total orders for 1284 machines in hand. Highest ever EBITDA Margin 15.3%

+473 bps YoY, +93 bps QoQ

Highest ever EBITDA Margin driven by increasing share of premium products and operating leverage owing to higher machine execution **Net Profit Margin 10.6%**

+404 bps YoY, +87 bps QoQ

Highest ever PAT Margin led by strong revenue growth and EBITDA. **Company continues to be debt free**



Our Increasing focus on Defence & Aerospace Sectors

200+ Machines supplied to 35 Factories of Defence

supplied to 35 Defence Factories including DRDO & Ordnance factories 100+ Machines supplied to 6 Factories for Aviation

supplied to 6 factories in Aviation and Aerospace including HAL & ISRO Machine for T90 Battle Tank parts

HMC supplied to Engine Factory AVADI for T90-BHISM Battle Tank Engine parts. Proven and approved solution awarded by Finance Miniter

Participating with Defence

- DRDO-Brahmos Project,
- ISRO-Chandrayan 3 Project
- Heavy Vehicle Factory
- T90 Tank Modernization Project
- BSF-MMG Gun Manufacturers

MOU for Defence & Aerospace

MoU for Rs. 100 Cr. at "The Tenth Vibrant Gujarat Summit 2024" for New Facility for CNC Machines

Rs 393 Crore

Bids for Rs. 392.96 Cr submitted which are under evaluation for Defence and Aerospace Sector



Management Commentary Mr Rupesh Mehta, CMD



"We have continued on the momentum from Q2FY24 by delivering approx. 25%, 81% and 101% growth at Revenue, EBITDA and PAT levels respectively. Our strong order book and timely expansion done last year has helped scale up on our execution. We have continued to outpace our order execution with new order inflow to the tune of 15-20% every quarter, which augurs well for greater growth visibility. We are also on stream to complete our expansion from 1500 machines to 2000 machines per annum by the end of FY24. Not only will this incremental capacity help us grow at a faster rate but also help derive operating leverage led by strong control on our overheads. We expect to reach high teen EBITDA margins as we aim to grow at 18-20% in the coming year. As I have said before, our company has continued to focus on sustainable and profitable growth thereby ensuring that growth continues on the back of a strong balance sheet and efficient working capital management. Our zero debt and cost efficient model continues to be a focus area for us.

We have increased our focus significantly in the defence and aerospace sector which have seen an increasing need for higher configuration machines. We recently signed a MoU for Rs 100 crore with the Gujarat Government during the Vibrant Gujarat Summit 2024 with an aim to becoming a leading manufacturer and supplier of CNC machines in the Defence & Aerospace sector. We foresee tremendous opportunities in this area over the next decade. We maintain our revenue growth guidance of 18-20% CAGR for the next 3-5 years on the base of FY23 backed by an increasing order book, increasing manufacturing capacity, increasing import substitution opportunity though our Nexa vertical, growth in manufacturing led by the government's "Make in India" programme and increasing opportunity in the defence and aerospace sectors. We are confident of what lies ahead for us."

Quarterly Financial Performance



PARTICULARS (INR mn)	Q3FY24	Q2FY24	Q3FY23	YoY%	9MFY24	9MFY23	ΥοΥ%
Revenue from Operations	661.4	631.0	530.1	24.8	1697.0	1475.7	15.0
Total Expenditure	560.5	540.6	474.2	18.2	1,472.0	1,319.7	11.5
EBITDA	100.9	90.4	56.0	80.3	225.0	156.0	44.3
EBITDA Margin (%)	15.3	14.3	10.6	470.2 bps	13.3	10.6	269.0 bps
Other Income	5.0	2.0	0.2	2,807.0	9.6	2.8	237.4
Depreciation	10.7	9.5	8.6	23.9	29.3	24.6	19.2
PBIT	95.2	82.9	47.5	100.5	205.3	134.2	53.0
Interest	1.2	0.4	0.6	93.9	2.0	1.9	6.8
РВТ	94.0	82.5	46.9	100.6	203.3	132.4	53.6
Тах	23.7	20.9	11.9	99.8	51.1	33.4	52.8
PAT	70.3	61.6	35.0	100.8	152.2	98.9	53.9
PAT Margin (%)	10.6	9.8	6.6	402.6 bps	9.0	6.7	226.6 bps
Earnings Per Share (Rs)	7.03	6.16	3.50	100.7	15.22	9.89	53.9

Order Book



Order book (as on 31 th Dec 2023)	As on Q3FY24	
Description	No. of Units	Value (INR Mn)
Opening order book (01.10.23)	1,032	1,907.94
Private orders received	592	1,077.51
Private orders executed	343	640.72
Govt. Order Received	4	29.46
Govt. Orders Executed	1	9.79
Unexecuted order book (31.12.23)	1,284	2,364.40
Tenders & Bids Submitted		
Domestic	3,172	4,806.42
Tender	418	3,929.64
Total Bids Submitted	3,590	8,736.06

macpower

Order Book Break up (As on 31th Dec, 2023)

Туре	Status	Number of Machines (Nos)	Total Value of Orders (INR Mn)	Advance received against order (INR Mn)
				Domestic
Turning Center	Order Received	940	1,376.56	56.11
VMC	Order Received	310	769.40	23.53
НМС	Order Received	1	8.70	0.40
VTL	Order Received	7	27.62	0.85
DCM	Order Received	2	21.00	1.40
Automation	Order Received	2	3.20	0.10
Tender + L1	Order Received	22	157.92	-
Total Order Book		1,284	2,364.40	82.39
Domestic	Bids Submitted	3,172	4,806.42	-
Tender	Bid Under Evaluation	418	3,929.64	-
Total Bids Submitted		3,590	8,736.06	-

Note: All values are excluding Taxes

•

Annual Income Statement



PARTICULARS (INR Mn)	FY18 (IPO)	FY19	FY20	FY21	FY22	FY23	
Revenue From Operations	1068.8	1398.5	819.8	1128.7	1901.2	2018.9	
Total Expenses	954.9	1236.4	771.7	1036.9	1696.1	1812.2	14% REVENUE 5 Yr CAGR
EBITDA	113.8	162	48.1	91.8	205.1	206.7	
EBITDA Margin	11.60%	5.90%	8.10%	11.00%	10.79%	10.24%	
Other Income	6.0	33.0	5.5	3.5	8.3	2.5	13%
Finance Cost	2.1	2.4	3.7	1.7	1.5	2.3	EBITDA
Depreciation	10.2	11.8	10.8	26	27.9	33.6	5 Yr CAGR
Profit before Tax	107.5	180.8	39.1	67.6	183.9	175.6	
Тах	37.1	54.4	11.8	7.3	55.5	44.4	13% PAT
Profit after Tax	70.4	126.5	27.3	60.3	128.4	128.9	
PAT Margin	6.60%	9.00%	3.30%	5.30%	6.74%	6.38%	5 Yr CAGR
Earnings per share (Rs)	7.0	12.9	2.8	6	12.8	12.9	



Way Forward

Competitive advantageOur ESG efforts

Way forward

01

Plant Expansion

The company is in the process of setting up an adjoining unit for increasing production capacity and further backward integration (Turret for turning machine and ATC for vertical machining centre).



02

Growing order book

Import replacement & growing domestic demand auger well for a growing order book.

Expand Capacity by 30%

The company has planned to expand capacity from 1500 machines to 2000 machines per annum by 01FY25.

NEXA Group

04

05

The company has setup a NEXA group to focus on the sales and marketing of high value machines comprising VTL, HMC, DCM and high end VMC machines with automation.



Government initiatives

- Domestic manufacturers to get preference for govt. tenders below Rs 200 cr.
- PLI scheme and import substitution to drive demand for CNC machines.
- Industry 4.0 to drive automation and growth in engineering & automation.

Strategic partnerships

Taking efforts to establish strategic partnerships with global companies for domestic and global markets.



Competitive advantage









Amongst all its peers, Macpower is the lowest cost producer, generating amongst the highest EBITDA and PAT margin in the industry Zero Debt, FCF Positive Macpower is one of the few net debt negative companies in the sector and has generated positive free cash

flow since FY2017-18

Best Return Ratios

ROE and ROCE is amongst the highest vis-a-vis peers and displays the working capital efficiency of the company.

°-|||-(

peers

High Asset Turnover

0-0-0

Asset turnover for the company currently stands at \sim 3x and can go up to 5x in the current plant – **one of the highest amongst its**

Promoter holding stands at 73.17% as on Dec'23, up from 73.11% as of Dec'22. In the past, promoter has been averse to taking dividend, even as minority shareholders

High promoter holding

Widest range of products

With over **27+** different product segments,

315+ models & variants, the company has the widest range of offering amongst peers.

were allotted the dividend

Our ESG efforts

___ nvironment

overnance



Installed roof top solar plants at factory totalling 200 KW which has reduced our day time power consumption by 20% and aim to reach a level of 50% power savings during day time.
Zero Liquid discharge facility

- Meal is provided to all plant employees, everyday.
- Spent Rs. 2.52 lacs towards promoting health care
- Spent Rs. 17 lacs towards Gaushala maintenance and Cattle welfare

- Well diversified Board of Directors with 6 number of directors out of 3 being independent directors
- Promoters have strong techno commercial understanding of the business ably supported by the Board of Directors for future growth and shareholder value creation
- Robust internal control and checks through well defined systems and processes to ensure highest standards of reporting for our clients
- Independent Director Chairs the Nomination & Remuneration Committee; Audit Committee as well at Stakeholder Relations Committee.

Corporate Video Corporate video (click here) 7 8 9 0 4 5 6 3 1 2 3 6 0 7 4 8 or 8

Ø

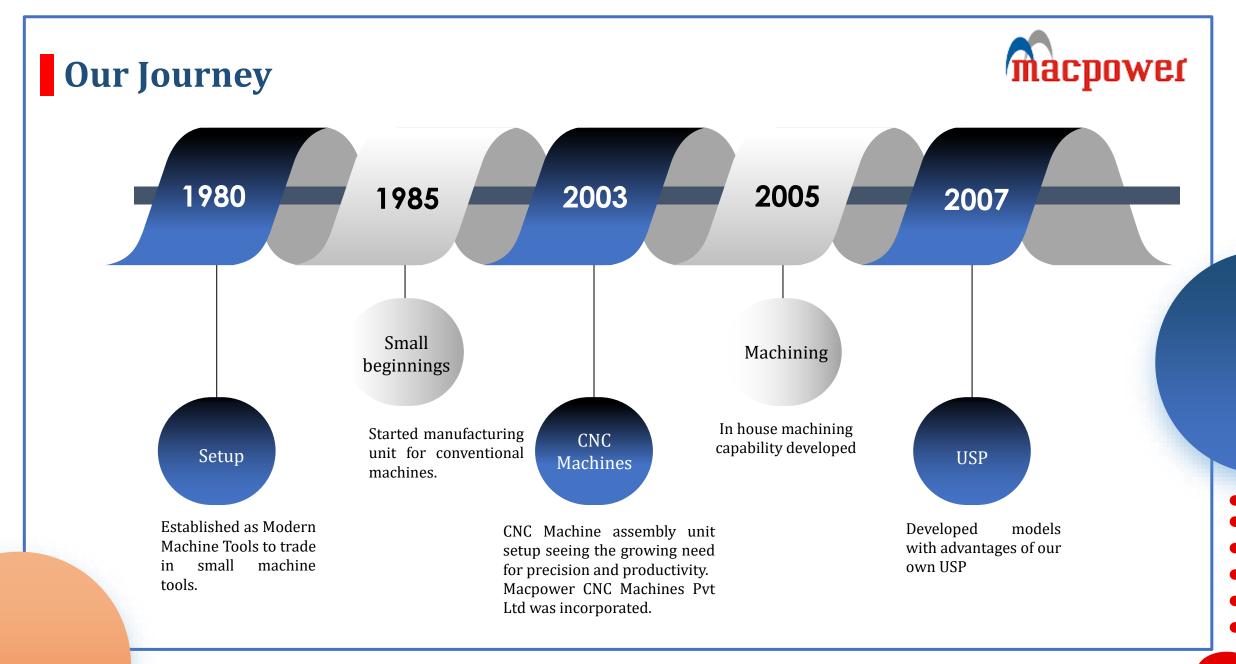
About Us

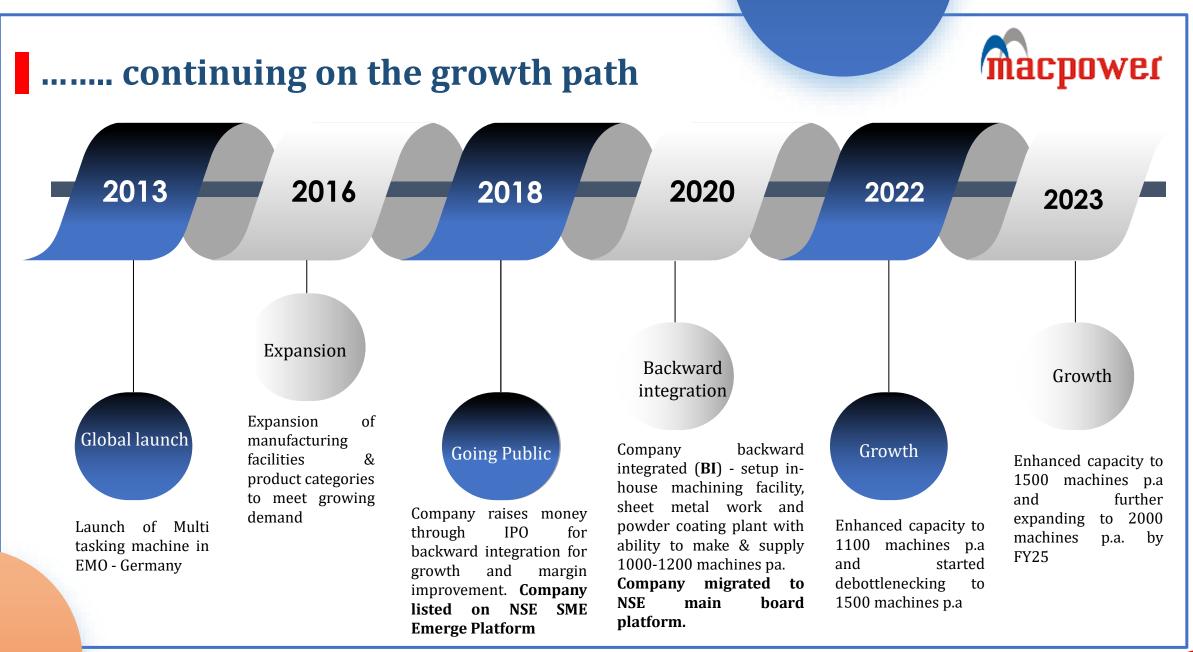
macpower

Company Profile



- Established in 2003, Macpower CNC Machines Limited is engaged in the manufacture of Computerised Numerically Controlled (CNC) machines.
- It has a CNC Machine manufacturing unit in an area of around 8 acres at Metoda G.I.D.C., Rajkot, Gujarat (India).
- The company listed (IPO) in 2018. Proceeds of the issue were used to help the company backward integrate into the manufacture of Machining components and enhance production capacity.
- The company is **now looking to further backward integrate, using internal accruals**, to **develop state of the art patterns for different machine models** which will lead to cost reduction, further quality improvement, productivity and help increase overall production.
- Macpower currently offers the widest range of 27 different series/product segments namely Turning Center, Twin Spindle Turning Center, VMC, Twin Spindle VMC, Turn Mill Center, HMC, VTL, DTC, Grinder, Pro Turning, Pro Milling, VMC with APC, 315+ variants and models serving 27+ product segments with 9945+ installations to date
- It has sales and service in **39** cities serviced through **143** qualified engineers and **9** business associates.
- The company today has a capacity to manufacture 1500 machine per annum and being further expanded to 2000 machines per annum by Q1FY25.





Key Management



Mr. Rupesh Mehta Promoter, Chairman & Managing Director



Mr. Nikesh Mehta Promoter, Whole-Time Director & CEO

Rupesh Mehta has an experience of more than 27 years in the Machine Tool Industry. He holds a degree in Bachelor of Commerce from Saurashtra University. He looks after all the corporate decision and is responsible for the entire business operation of the company.

Major landmarks of his journey:

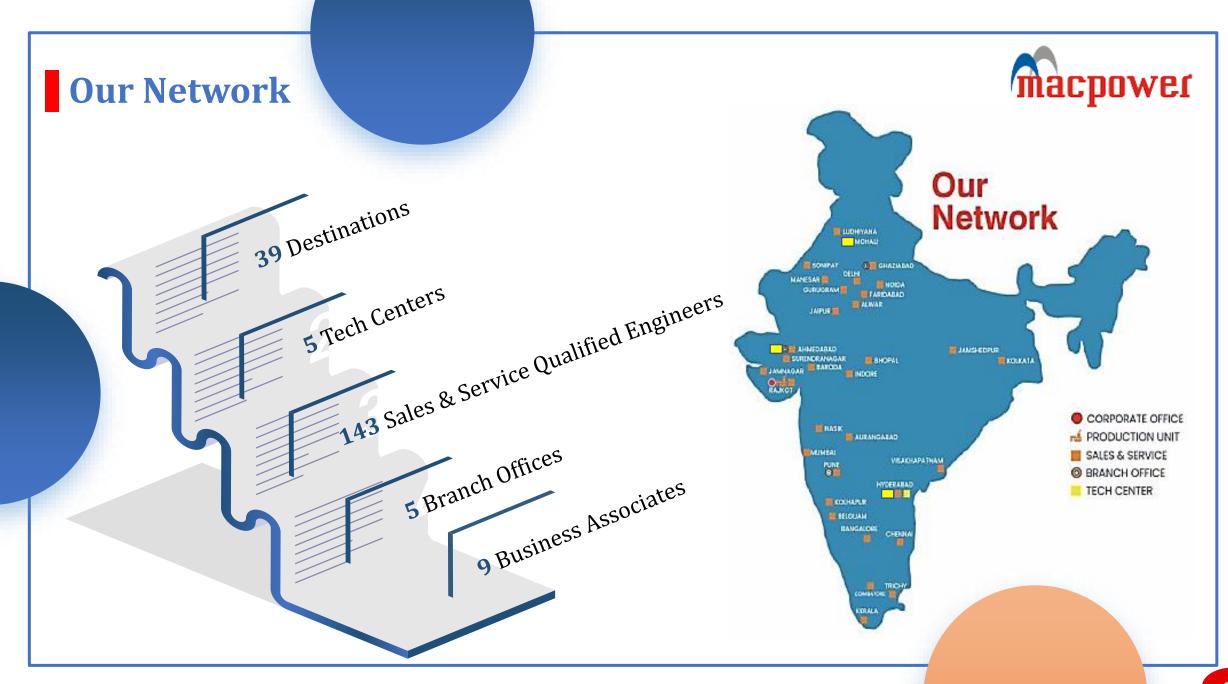
- Executive Director Indian Machine Tools Manufacturers Association
- Former President Rajkot Machine Tool Association
- Former Treasurer Rajkot Chamber of Commerce
- Former Director Rajkot Engineering Association

Nikesh Mehta has an experience of around 16 years in the Machine Tool Industry. Nikesh Mehta holds a degree in Bachelors of Commerce from Saurashtra University.

His scope of work includes looking after the Machine Shop, Application Department (conducting trials on machines) and the Purchase department of the company.

He is also looking after production related activities to streamline them to meet growing demand.

macpower



Infrastructure





Head Office & Plant



Corporate office



R&D Centre



Manufacturing plant





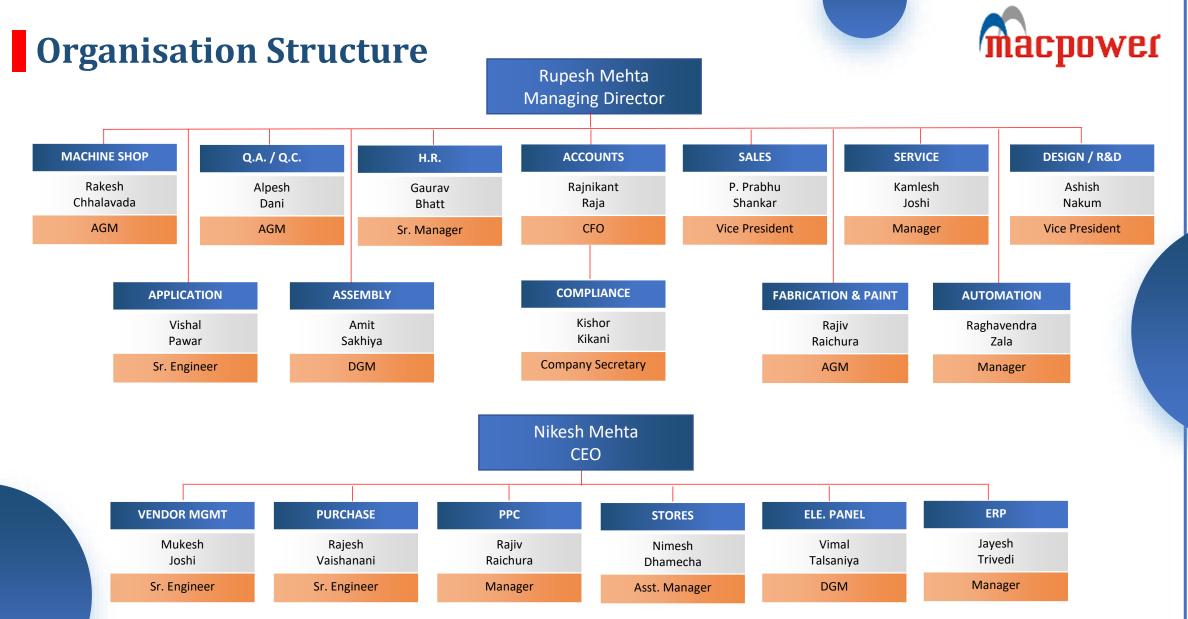
Mohali Tech Centre

Jamnagar Tech Centre



Coimbatore Tech Centre (to be inaugurated shortly)





•

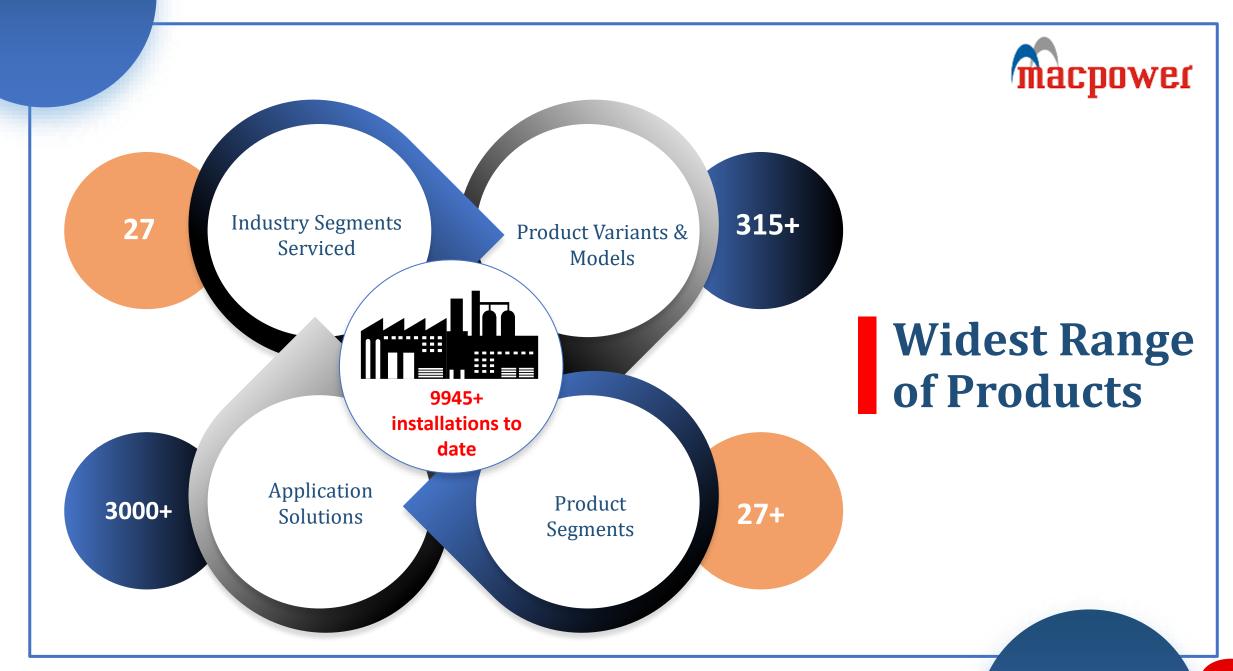


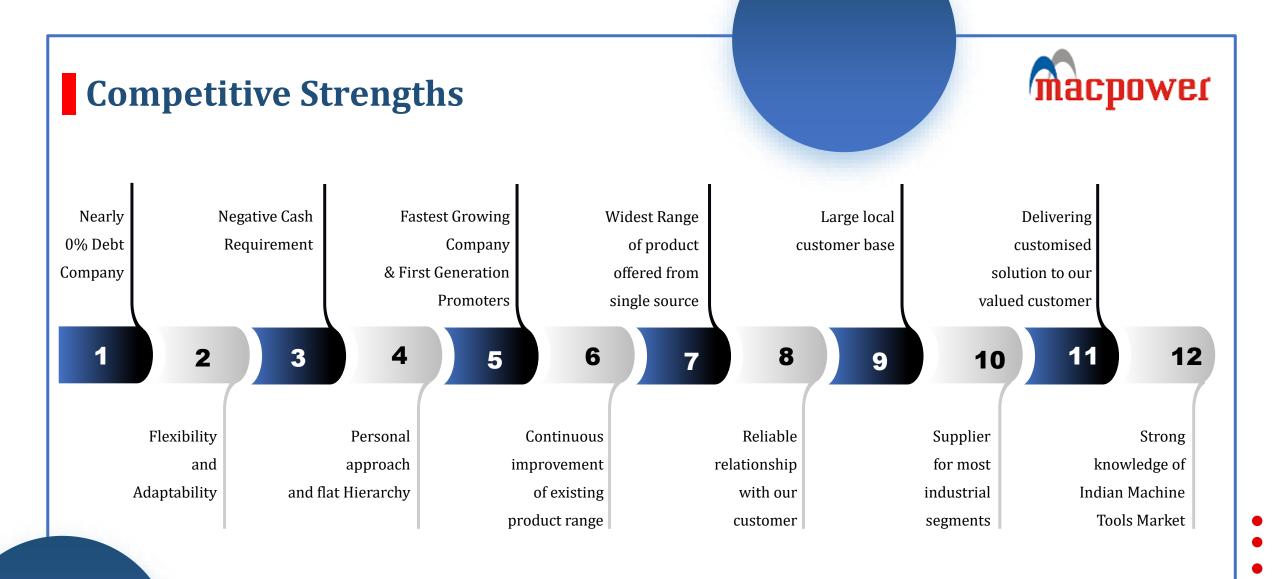
Business

7893

0

Overview





Key Clientele at a Glance



and 22 more

Defence / Aerospace OUN AND SHELL FACTOR Continuer Factory Met Gun And Shell Ordnance Factory HVF, Avadi Factory Medak ELECTRONICS PRIVATE LIAUTED JAP. DRDO Rifle Factory, Opto Indian Ordnance TBRL Electronics Ishapore Factories and 54 more **Die Mould Sector** Sigmarq PLASMA Alloys Pvt. Ltd. Sigmarq **Axis Tools** Plasma Alloys and 157 more





Key Products at a Glance (1/2)



Turning Centre




In today's competitive market, you need robust CNC turning centers with uncompromised performance and specifications to produce world class products quickly accurately and with minimum non productive time.

Vertical Machining Centre



Our new generation Vertical Machining Centers incorporate a wide range of enhancements and sophisticated engineering knowledge that enables us to deliver optimized solutions with optimal performance

Horizontal Machining Centre



The rush in requirement for high technological products has provided a great chance for the development of Horizontal Machining Centres. We have developed different sizes to meet the rising demand for machines delivering higher outputs

Twin Spindle - VMC



"Double the production for similar job". Simultaneous machining on two spindles enhances efficiency and lowers the cost per part for high-volume production. It enhances throughput, reduced energy consumption and maximized floor space.

Key Products at a Glance (2/2)



macpower

Twin Spindle - Turning



In demanding times of machining accuracy and productivity, Macpower has addressed both the issues, reducing idle time resulting in cumulative productivity with lesser manpower offering customers gain higher margins.

Vertical Turret Lathe



Combination of high power performance and excellent unyielding construction, designed to operate in medium and high production environments. It is equipped with robust structure design to ensure rigidity, stability, accuracy and flexibility for the machining of chucking parts.

Drill Tap Centre



Designed specifically for drill tap application along with total tapping milling capabilities. These machines are compact and powerful, built with optimally designed structure to take care of cutting forces and are equipped with automatic tool changers.

Double Column Machine



In today's competitive market, you need robust Double column machine with uncompromised performance and specifications to produce world class products quickly accurately and with minimum nonproductive time





CNC



Industry, Sector and Macpower

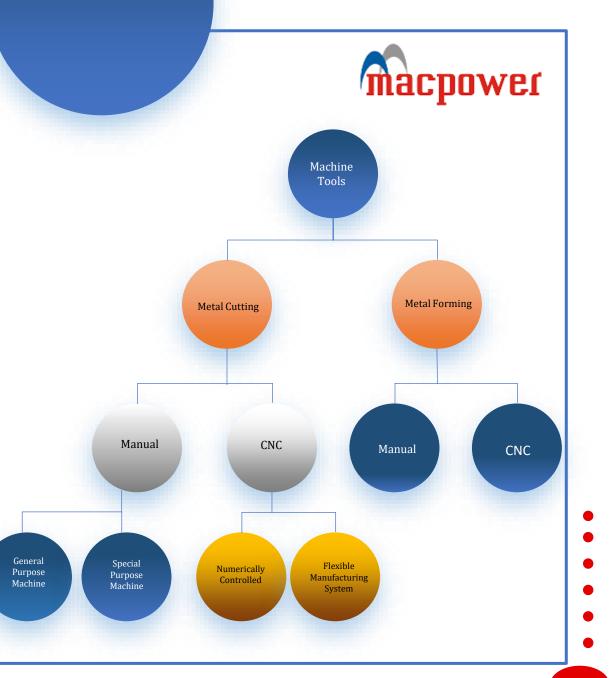
CNC Machines?

What are CNC Machines? (CNC machine in use - <u>video1</u> <u>video2</u> (*click on link*))

- Computer Numerical Control (CNC) is a machine in which pre-programmed software are used, combined with Engineering Designing to achieve desired cuts (shapes) based on end use of the product shaped.
- The manufacturing process using CNC machines is used to control a range of complex machinery and to perform three dimensional cutting tasks.
- The desired cuts (shapes) are programmed into the software and dictated to corresponding tools and machinery inside the CNC machine, which then carry out the tasks to be performed.

Industry 4.0

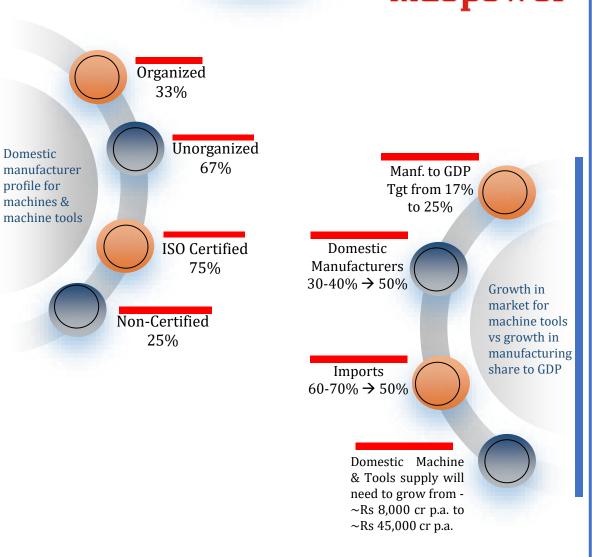
- Industry 4.0 aimed at use of cloud and internet in manufacturing.
- Enhanced human-machine interaction with advanced robotics, increased connectivity and data sets.
- Aimed at making India a global hub in manufacturing, design and innovation.
- To augment share of manufacturing in the GDP from 17% to 25%
- Domestic machine tool manufacturing needs to be increased 5x from current levels to aid the increasing share of manufacturing in the GDP.





Market Size & Opportunity

- Globally, India stands 10th in terms of production and 8th in terms of consumption of machine tools.
- **Consumption (demand)** of machine tools in India has grown from approx Rs 12,000 cr in FY2016-17 to approx. Rs 18,000-20,000 cr in FY22-23.
- Against this domestic **production (supply)** has grown from approx. Rs 8000 cr to approx. 9,000 cr during the same period.
- Domestic production accounts for around 40-50% of total consumption, thereby having significant dependence on imports.
- Government initiatives of "Make in India" and "China+1" is driving the change in the manufacturing landscape in India, ultimately leading to sharp growth in demand for CNC Machines.
- If the government target to increase share of manufacturing to GDP from 17% to 25% was to be achieved, the machine tool manufacturing industry in India will have to move from the current ~Rs.8000-9000 cr to ~Rs.45,000-50,000 cr over the next decade.
- We envisage tremendous growth in the machine tool demand due to rise in domestic manufacturing and towards import substitution.



Awards & Achievements











- □ MSE-1 certification for highest financial strength and operational ability by CRISIL
- FIE Foundation Award at IMTEX 2017 for Twin Spindle VMC V855 Twin Head
- □ FIE Foundation Award at IMTEX 2015 for Multi Tasking Machine Turn O' Mill Y S
- □ FIE Foundation Award at IMTEX 2013, Bangalore for designing excellence for model TURN '0' MILL 200
- □ 4th Ranked in highest excise tax pay in the year 2010 -11
- Best Product Award for LX 200 Super at Engineering Expo in 2004

Thank You

For further details please contact:

macpower

Email:cs@macpowercnc.com

Ph. +91 2827 287930 / 31

Website : www.macpowercnc.com



Strategy & Investor Relations | Consulting Email: <u>contact@kaptify.in</u> | +91 845 288 6099

Website: www.kaptify.in